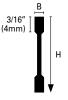

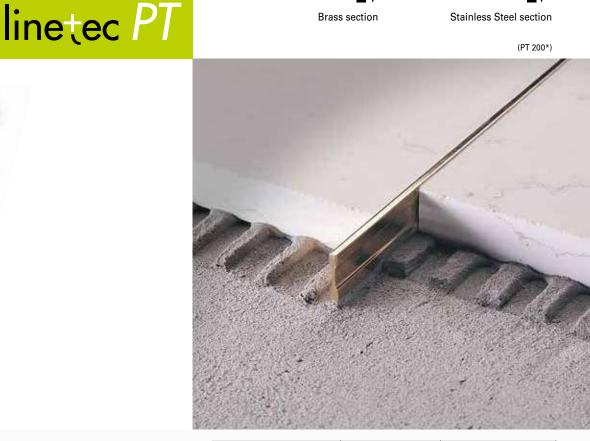
The LINETEC PT profile is a decorative profile available in different heights and applicable to various floor thicknesses with a surface width of 3/32" (2.5mm). Flexible and easily shaped, this profile is suitable for decorative designs on concrete and resin-based terraces. This profile can be ground and polished on site.





Brass section





LINETEC PT-ON Natural Brass

This brass profile is produced with first grade raw material, guaranteeing resistance to chemical and mechanical stress and wear. It is used indoors and outdoors, particularly suitable for areas with heavy, industrial traffic as well as for elegant residential detailing. Moisture and corrosive agents may oxidize the exposed surfaces. Buffing the profile with conventional polisher will bring back its shine in no time.

LINETEC PT-IN Natural Stainless Steel AISI 304 - DIN 1.4301

This stainless steel profile ensures high resistance to most diluted chemicals found in laboratories and aggressive detergents present in food processing plants, commercial kitchens, slaughter houses, breweries, public toilets, and hospitals. Due to the steel bending process, this profile section has a slight shape variation.

	BxH = in	mm		Art.	
Material:	3/32x3/8	2.5x10	PT	100	ON
Extruded Brass	3/32x9/16	2.5x15	PT	150	ON
Finish: Natural (ON)	3/32x3/4	2.5x20	PT	200	ON
	3/32x1-9/16	2.5x40	PT	400	ON
Length: 8'10" (2.70meters)	3/16x1-3/16	5.0x30	PT	305	ON
Improved anchoring on the vertical side					
Material:	3/32x3/8	2.5x10	PT	100	IN
Stainless Steel AISI 304	3/32x9/16	2.5x15	PT	150	IN
Finish: Natural (IN)	3/32x3/4	2.5x20	PT	200	IN
	3/32x1-9/16	2.5x40	PT	400	IN
Length: 8'10'' (2.70meters)					